# FMIvT Core Real Estate Portfolio

For the Periods Ending March 31, 2022

Portfolio Description	Portfolio Information	
Strategy Core Real Estate	Minimum initial investment \$50,000	
Manager Morgan Stanley Real Estate Advisor, Inc.	Minimum subsequent investments \$5,000	
Vehicle Non-Mutual Commingled	<ul> <li>Minimum redemption \$5,000 or Member's entire remaining account balance if the Member's balance falls below \$50,000</li> </ul>	
Benchmark NFI ODCE Net Index		
Performance Inception Date April 2018	The Portfolio is open once a quarter, on the first business day following the	
Fees Manager Fees - 124 bps; Admin Fees - 14.5 bps	Portfolio Valuation date, to accept Member contributions or redemptions.	
Total Expenses Approximately 141 bps	The Portfolio is valued on the last business day of the calendar quarter.	
	The Administrator must have written notification five business days prior to the	
	valuation of the Portfolio of Member contributions or redemptions.	

Portfolio Objectives and Constraints	Dollar Gr	Dollar Growth Summary (\$000s)		
<ul> <li>Invests in real estate properties diversified by type and location.</li> </ul>				
<ul> <li>Outperform the NFI ODCE Net index on an annual basis.</li> </ul>		FYTD	1 Year	
	Beginning Market Value	123,506	113,678	
	Net Additions	29,030	28,096	
	Return on Investment	24,237	34,999	
	Ending Market Value	176,773	176,773	

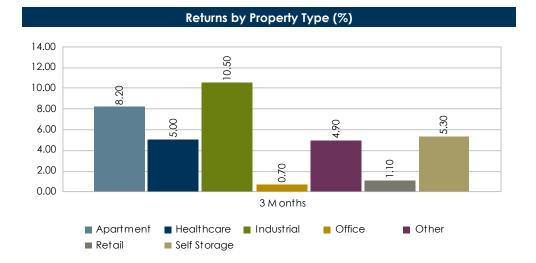
### FMIvT Core Real Estate Portfolio

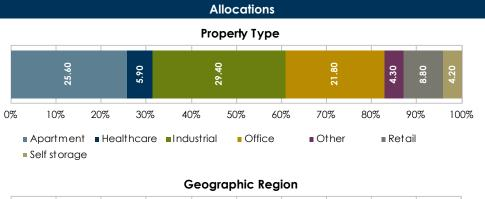
For the Periods Ending March 31, 2022

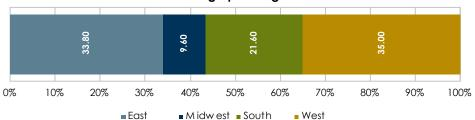
Account Description	Fund Information		
Strategy Core Real Estate	Gross Market Value	\$44,405,000,000	
<ul> <li>Vehicle Non-Mutual Commingled</li> </ul>	Net Market Value	\$36,933,000,000	
	Cash Balance of Fund	\$406,263,000	
Benchmark NFI ODCE Net	# of Properties	526	
Performance Inception Date April 2018	# of Participants	423	

#### **Performance Goals**

- Invests in real estate properties diversified by type and location.
- Outperform the NFI ODCE Net index on an annual basis.





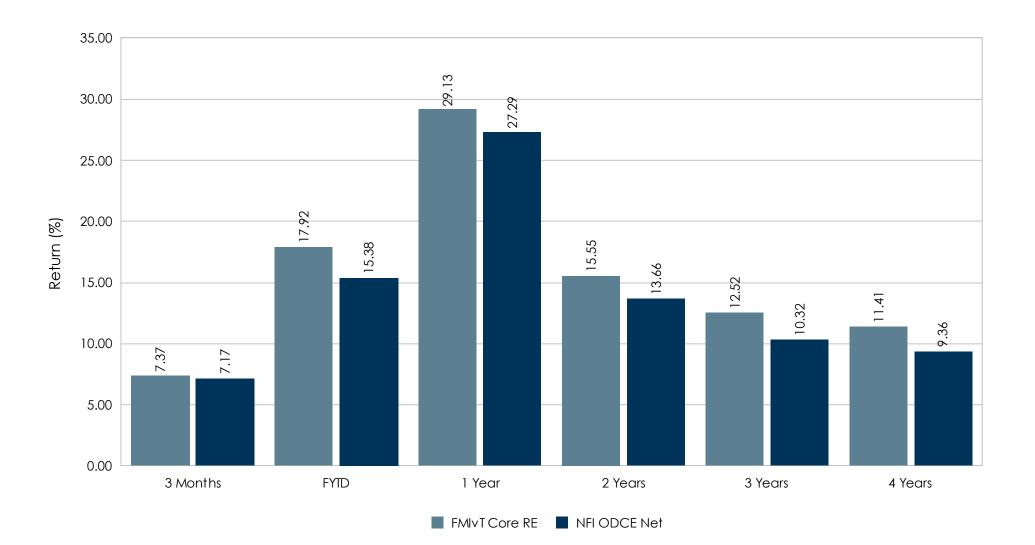


Characteristic and allocation charts represents data of the Prime Property Fund, LLC (Non-Mutual Commingled).

© 2022 Asset Consulting Group All Rights Reserved

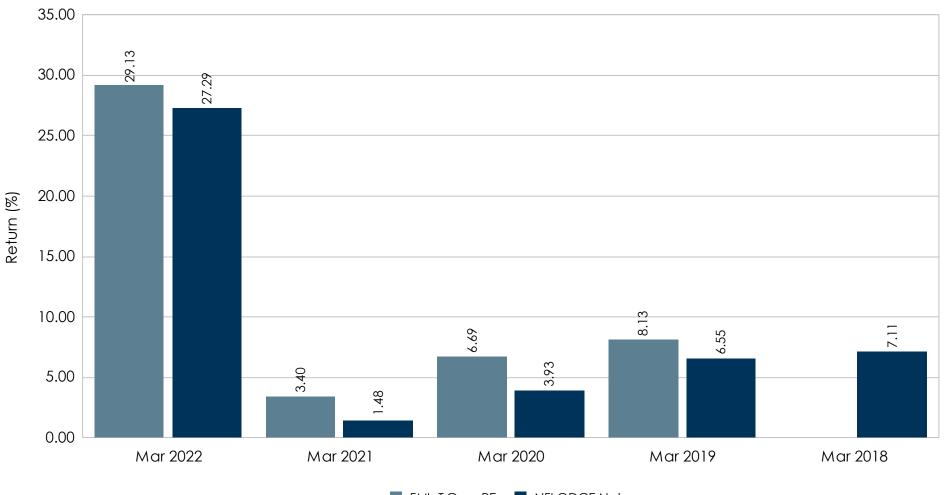
# FMIvT Core Real Estate Portfolio

For the Periods Ending March 31, 2022



# FMIvT Core Real Estate Portfolio

For the One Year Periods Ending March



FMIvT Core RE NFI ODCE Net