For the Periods Ending September 30, 2020

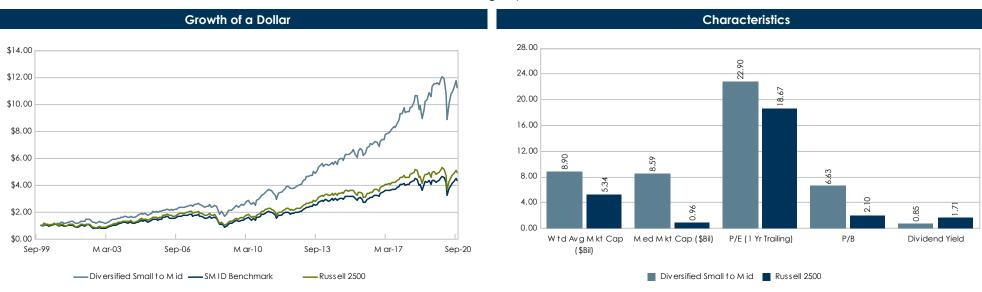
Portfolio Description	Portfolio Information	
Strategy Small to Mid (SMID) (Strategy change in 2010)	Minimum initial investment \$50,000	
Manager Atlanta Capital Management Company	Minimum subsequent investments \$5,000	
Vehicle Separately Managed Account	Minimum redemption \$5,000	
Benchmark A blend of Russell 2500 and Russell 2000	 The Portfolio is open once a month, on the first business day following the Portfolio Valuation date, to accept Member contributions or redemptions. The Portfolio is valued on the last business day of the month. The Administrator must have advance written notification of Member contributions or redemptions. 	
Performance Inception Date January 2000		
Fees Manager Fee - 45 bps; Admin Fee - 14.5 bps		
Total Expenses Approximately 63 bps		

Portfolio Objectives and Constraints

- Invests in small to mid cap core style common stocks of companies domiciled in the US or traded on the New York Stock Exchange.
- Outperform a blended index of the Russell 2500 beginning June 1, 2010 and the Russell 2000 prior to that, over a complete market cycle (usually 3 to 5 years).
- Rank above median in a relevant peer group universe.
- Stock values fluctuate in response to the activities of individual companies, the general market and economic conditions. Shares of the Portfolio are neither insured nor guaranteed by any US Government agency, including the FDIC.

Dollar Growth Summary (\$000s)

	3 Months	FYTD
Beginning Market Value	128,304	137,606
Net Additions	-205	-563
Return on Investment	4,315	-4,630
Income	224	1,114
Gain/Loss	4,091	-5,743
Ending Market Value	132,414	132,414



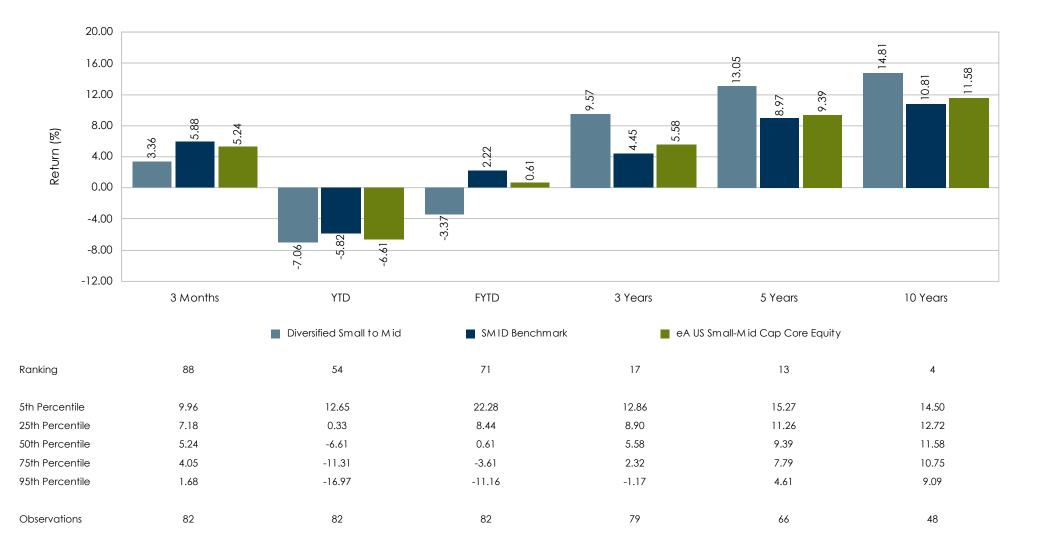
For the Periods Ending September 30, 2020

28.00 23.90 24.00 21.07 18.28 20.00 16.51 1 6.49 16.11 5.11 16.00 13.02 2.69 72 12.00 0 8.14 8.00 5.27 5.19 30 05 8 4.00 ~ 8 .23 0.00 0.00 0.00 00.0 0.00 0.00 Comm Services Cons Disc Cons Staples Financials Health Care Industrials Info Tech M at erials Real Estate Utilities Cash Energy

Sector Allocation

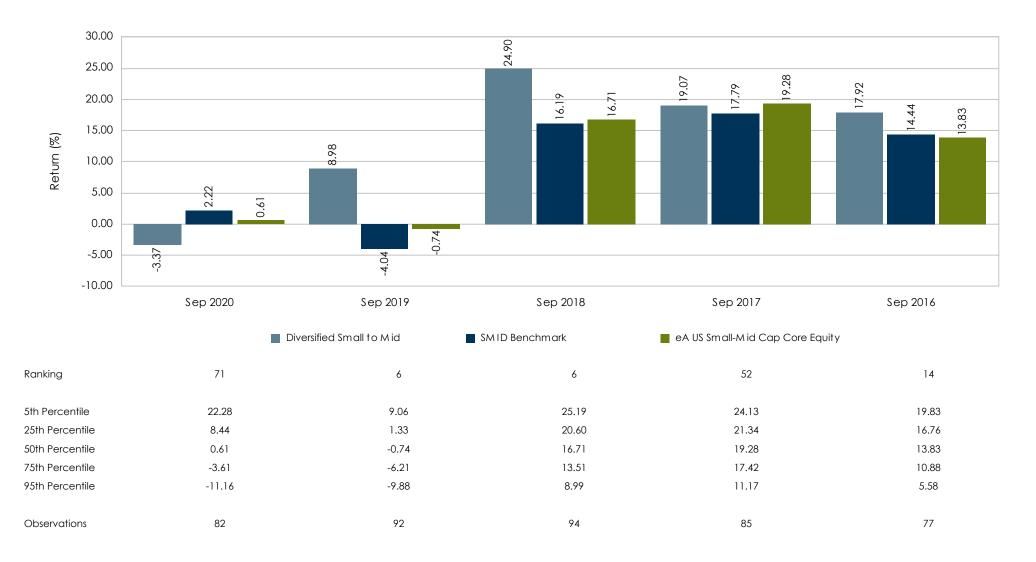
Diversified Small to Mid Russell 2500

For the Periods Ending September 30, 2020



The rankings represent the portfolio's returns versus a peer universe. The rankings are on a scale of 1 to 100 with 1 being the best.

For the One Year Periods Ending September



The rankings represent the portfolio's returns versus a peer universe. The rankings are on a scale of 1 to 100 with 1 being the best.