For the Periods Ending June 30, 2021

#### **Portfolio Description**

- Strategy International Equity
- Manager Ninety One Asset Management and Wells Capital Management
- Vehicle Non-Mutual Commingled
- Benchmark MSCI ACWI ex US
- Performance Inception Date June 2005 (Manager changes April 2011, October 2014 & October 2017)
- Fees Manager Fee 43 bps; Admin Fee 14.5 bps
- **Total Expenses** Approximately 62 bps

#### **Portfolio Information**

- Minimum initial investment \$50,000
- Minimum subsequent investments \$5,000
- Minimum redemption \$5,000
- The Portfolio is open once a month, on the first business day following the Portfolio Valuation date, to accept Member contributions or redemptions.
- The Portfolio is valued on the last business day of the month.
- The Administrator must have advance written notification of Member contributions or redemptions.

### **Portfolio Objectives and Constraints**

- Invests in developed and emerging markets outside the US. Maintains approximately equal weightings to both growth and value securities through a systematic rebalancing process.
- Outperform the MSCI ACWI ex US over a complete market cycle (usually 3 to 5 years).
- Rank above median in a relevant peer group universe.
- Stock values fluctuate in response to the activities of individual companies, the general market and economic conditions. Investments in foreign securities generally pose greater risk than domestic securities.

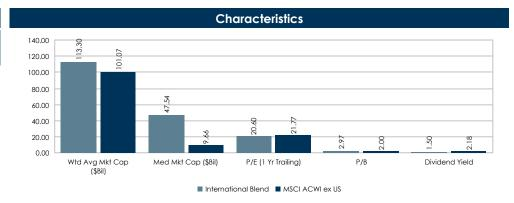
### Dollar Growth Summary (\$000s)

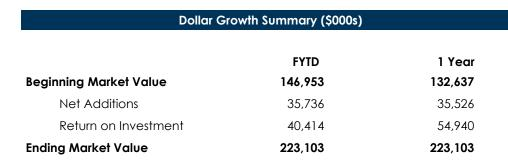
	FYTD	1 Year
Beginning Market Value	146,953	132,637
Net Additions	35,736	35,526
Return on Investment	40,414	54,940
Ending Market Value	223,103	223,103

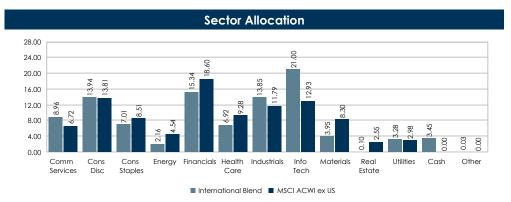
90

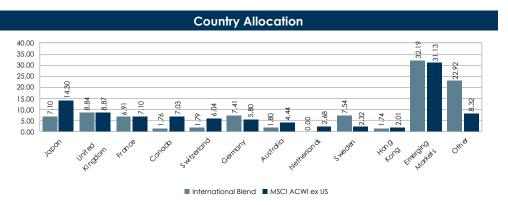
For the Periods Ending June 30, 2021

Manager Allocation		
Name	Market Value (\$000s)	Allocation (%)
Total International Blend	223,103	100.00
Ninety One International Dynamic Fund	201,135	90.15
Wells Capital EM Large/Mid Cap Fund	21,968	9.85



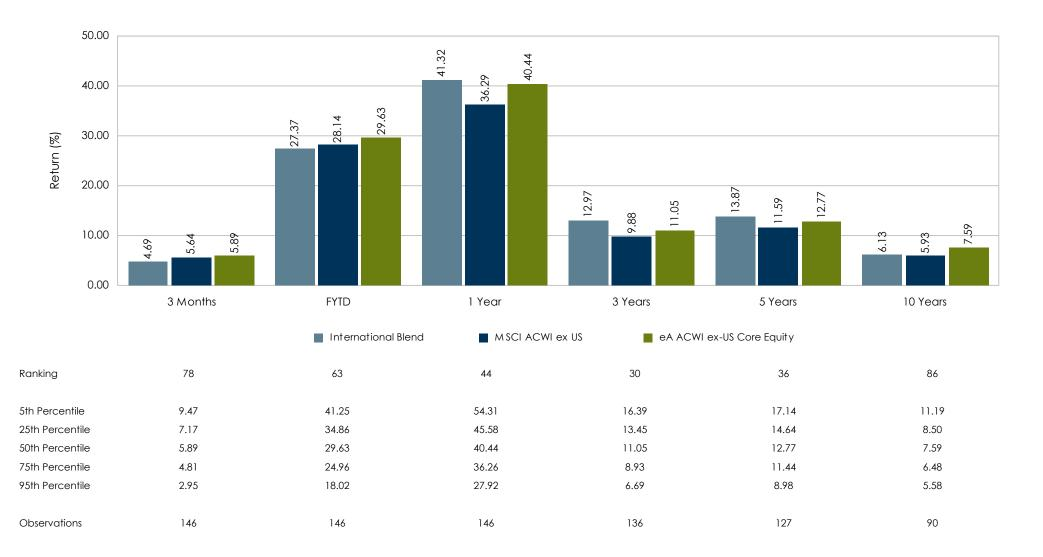






© 2021 Asset Consulting Group All Rights Reserved

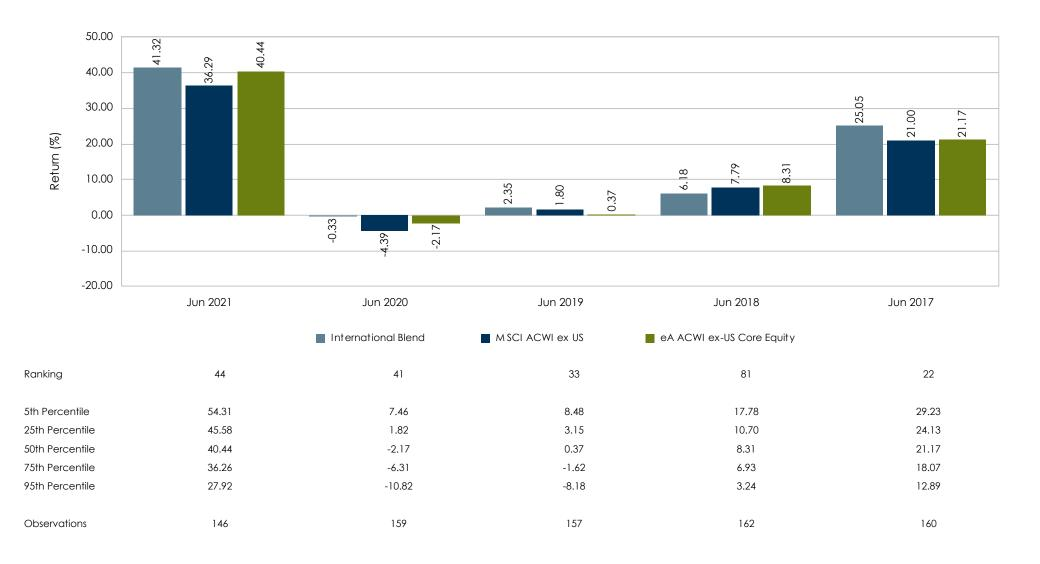
For the Periods Ending June 30, 2021



The rankings represent the portfolio's returns versus a peer universe. The rankings are on a scale of 1 to 100 with 1 being the best.

© 2021 Asset Consulting Group All Rights Reserved

For the One Year Periods Ending June



The rankings represent the portfolio's returns versus a peer universe. The rankings are on a scale of 1 to 100 with 1 being the best.

© 2021 Asset Consulting Group All Rights Reserved