FMIvT Diversified Large Cap Equity Portfolio

For the Periods Ending March 31, 2019

Portfolio Description

- Strategy Large Cap US Equity
- Manager Janus/INTECH, Hotchkis & Wiley, & Atlanta Capital
- Vehicle Non-Mutual Commingled
- Benchmark Russell 1000
- Performance Inception Date October 2017
- Fees Manager Fee 49 bps; Admin Fee 14.5 bps
- **Total Expenses** Approximately 65 bps

Portfolio Information

- Minimum initial investment \$50,000
- Minimum subsequent investments \$5,000
- Minimum redemption \$5,000
- The Portfolio is open once a month, on the first business day following the Portfolio Valuation date, to accept Member contributions or redemptions.
- The Portfolio is valued on the last business day of the month.
- The Administrator must have advance written notification of Member contributions or redemptions.

Portfolio Objectives and Constraints

- Invests in large cap US stocks that are diversified by industry and sector.
- Outperform the Russell 1000 over a complete market cycle (usually 3 to 5 years).
- Rank above median in a relevant peer group universe.
- Stock values fluctuate in response to the activities of individual companies, the general market and economic conditions. Shares of the Portfolio are neither insured nor guaranteed by any US Government agency, including the FDIC.

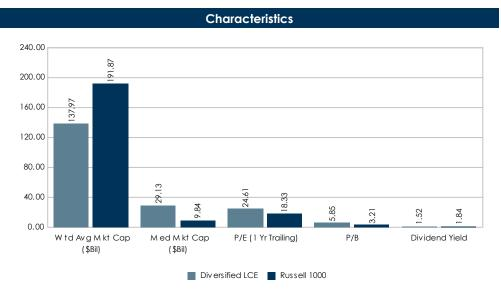
Dollar Growth Summary (\$000s)

	FYTD	1 Year
Beginning Market Value	276,269	275,120
Net Additions	21,603	-1,776
Return on Investment	-2,216	22,312
Ending Market Value	295,656	295,656

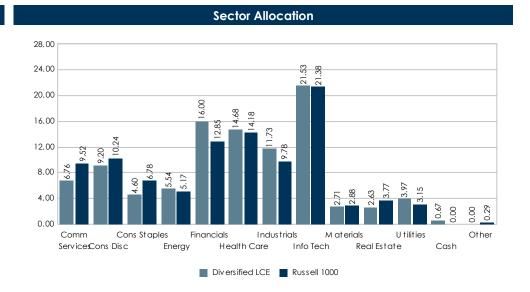
FMIvT Diversified Large Cap Equity Portfolio

For the Periods Ending March 31, 2019

Manager Allocation			
Name	Market Value (\$000s)	Allocation (%)	
Total Diversified LCE	295,656	100.00	
Intech US Broad Enhanced Plus Fund	174,319	58.96	
Atlanta Capital High Quality Growth	63,620	21.52	
Hotchkis & Wiley Diversified Value	57,717	19.52	

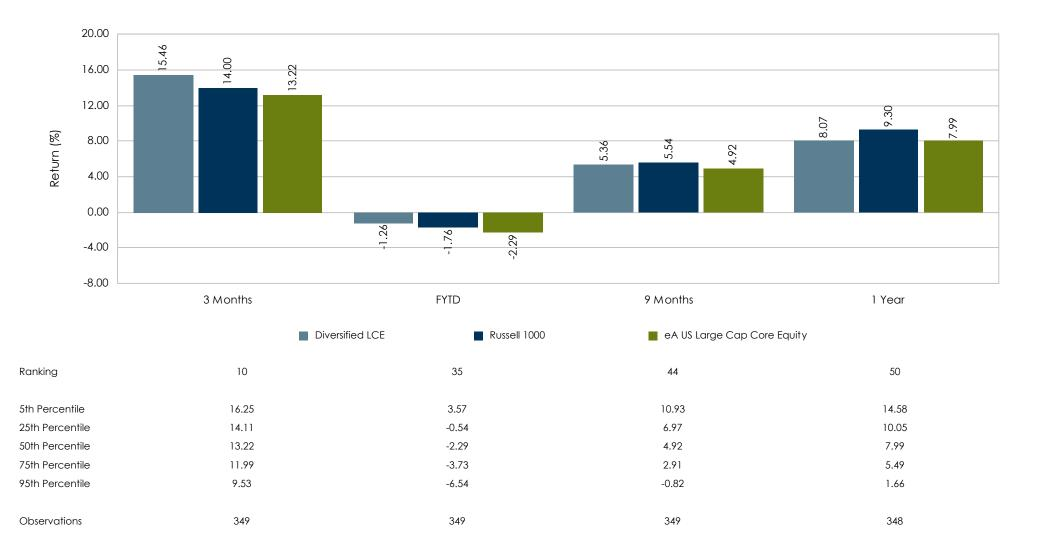


Dollar Growth Summary (\$000s)			
	FYTD	1 Year	
Beginning Market Value	276,269	275,120	
Net Additions	21,603	-1,776	
Return on Investment	-2,216	22,312	
Ending Market Value	295,656	295,656	



FMIvT Diversified Large Cap Equity Portfolio

For the Periods Ending March 31, 2019



The rankings represent the portfolio's returns versus a peer universe. The rankings are on a scale of 1 to 100 with 1 being the best.