•

Government.

# FMIvT Core Plus Fixed Income Fund

For the Periods Ending June 30, 2018

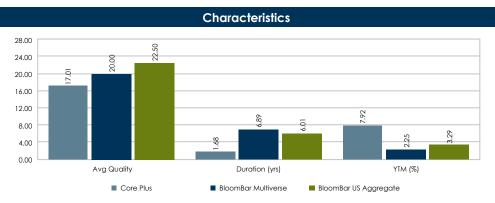
Portfolio Description	Portfolio Information
Strategy Core Plus Fixed Income	Minimum initial investment \$50,000
<ul> <li>Manager Franklin Resources, Inc &amp; Pioneer Institutional Investment</li> </ul>	Minimum subsequent investments \$5,000
Vehicle Non-Mutual Commingled	Minimum redemption \$5,000
Benchmark Barclays Multiverse	The Portfolio is open once a month, on the first business day following a
Performance Inception Date April 2014	Portfolio Valuation date, to accept Member contributions or redemptions.
Fees Manager Fee - 69 bps; Admin Fee - 14.5 bps	The Portfolio is valued on the last business day of the month.
Total Expenses Approximately 87 bps	<ul> <li>The Administrator must have advance written notification of Member contributions or redemptions.</li> </ul>

Portfolio Objectives and Constraints	Dollar Growth Summary (\$000s)		
<ul> <li>Invests in a broad spectrum of fixed and floating rate debt securities that are diversified by credit quality, geography and duration.</li> </ul>	Beginning Market Value	FYTD 166,304	1 Year 163,485
<ul> <li>Outperform the BloomBar Multiverse over a complete market cycle (usually 3 to 5 years).</li> </ul>	Net Additions	237	834
<ul> <li>Rank above median in a relevant peer group universe.</li> </ul>	Return on Investment Ending Market Value	-3,855 <b>162,685</b>	-1,634 <b>162,685</b>
The Portfolio is subject to interest rate, credit and liquidity risk, which may cause a loss of prinicpal. Neither the Fund nor its yield is guaranteed by the US			

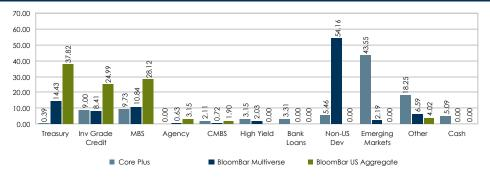
# FMIvT Core Plus Fixed Income Fund

For the Periods Ending June 30, 2018

Manager Allocation				
Name	Market Value (\$000s)	Allocation (%)		
Total Core Plus	162,685	100.00		
Amundi Pioneer MSFI Fund	81,711	50.23		
Franklin Templeton GMSP Fund	81,061	49.83		

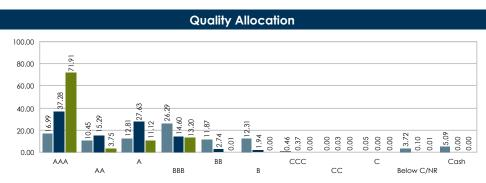


#### Sector Allocation



	FYTD	1 Year
Beginning Market Value	166,304	163,485
Net Additions	237	834
Return on Investment	-3,855	-1,634
Ending Market Value	162,685	162,685

Dollar Growth Summary (\$000s)



BloomBar Multiverse

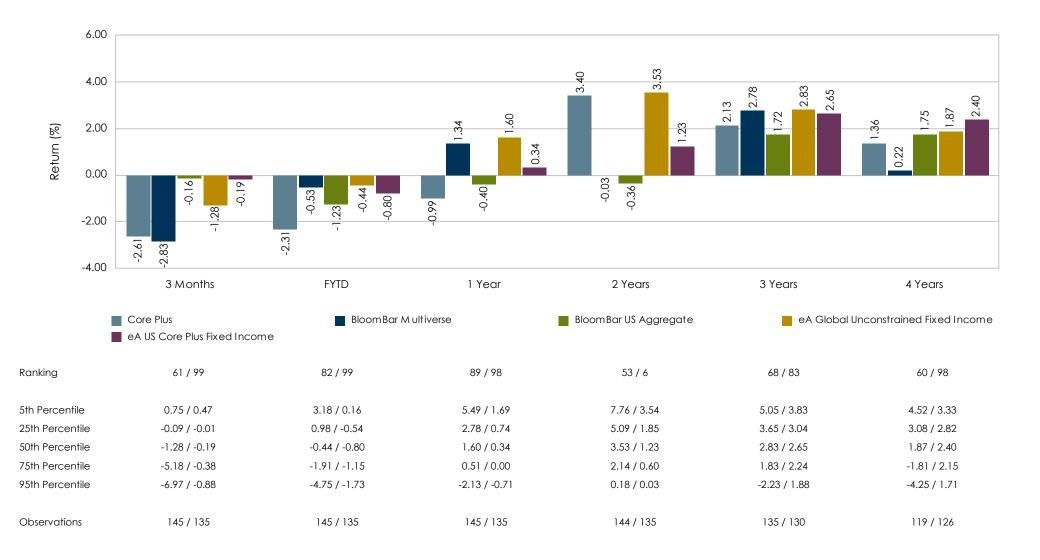
BloomBar US Aggregate

Core Plus

The Other sector consists of ABS, CMO, Convertibles, Municipals, Private Placements/144As and TIPS.

### FMIvT Core Plus Fixed Income Fund

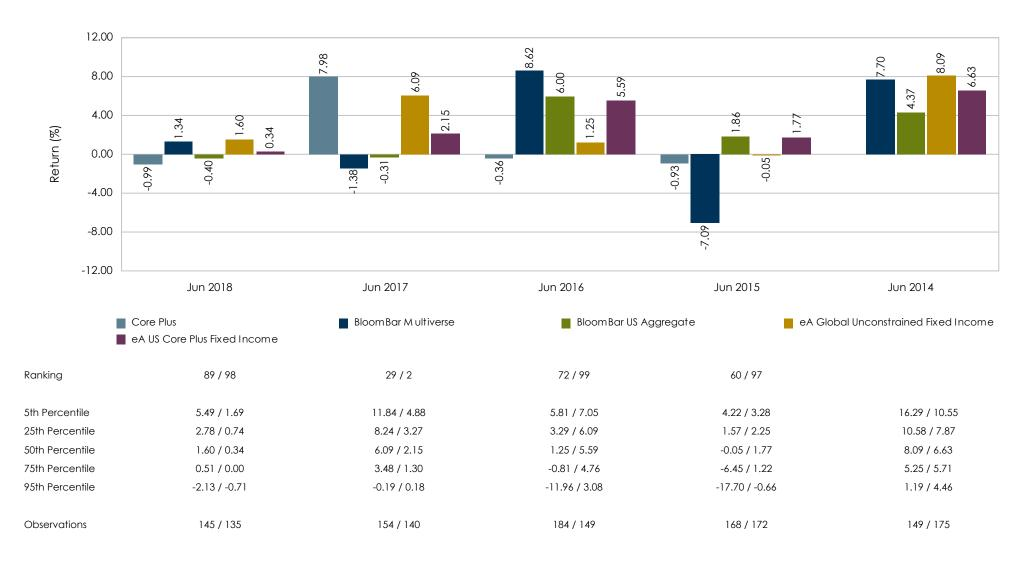
For the Periods Ending June 30, 2018



The rankings represent the portfolio's returns versus a peer universe. The rankings are on a scale of 1 to 100 with 1 being the best.

## FMIvT Core Plus Fixed Income Fund

For the One Year Periods Ending June



The rankings represent the portfolio's returns versus a peer universe. The rankings are on a scale of 1 to 100 with 1 being the best.

### Investment Guidelines

#### Core Plus Fixed Income Fund

For the Periods Ending June 30, 2018

Manager Allocations	Target %	Range%	Actual Portfolio	Within Guidelines?	Comments
Franklin Templeton Global Multisector Plus Fixed Income Fund	50.00%	45% - 55%	49.83%	Yes	
Pioneer Multisector Fixed Income Fund	50.00%	45% - 55%	50.23%	Yes	