FMIvT Broad Market High Quality Bond Fund

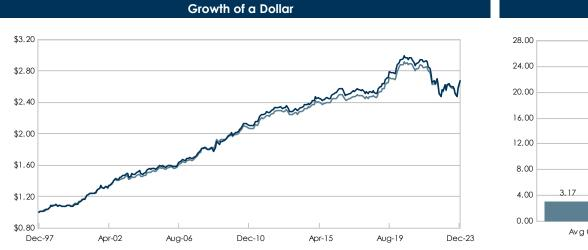
For the Periods Ending December 31, 2023

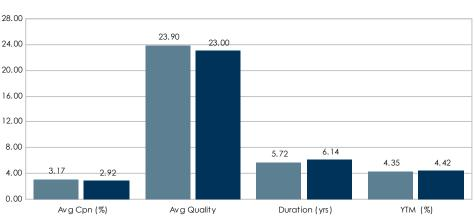
Portfolio Description	Portfolio Information		
Strategy Expanded High Quailty Fixed Income	Minimum initial investment \$50,000		
Manager Atlanta Capital Management Company	Minimum subsequent investments \$5,000		
Vehicle Separately Managed Account	Minimum redemption \$5,000		
Benchmark Barclays Aggregate A+	The Portfolio is open once a month, on the first business day following the		
Performance Inception Date January 1998	Portfolio Valuation date, to accept Member contributions or redemptions.		
Fees Manager Fees - 15 bps; Admin Fees - 14.5 bps	The Portfolio is valued on the last business day of the month.		
Total Expenses Approximately 33 bps	 The Administrator must have advance written notification of Member contributions or redemptions. 		

Portfolio Objectives and Constraints	Dollar Growth Summary (\$000s)		
 Invests in Government and high quality securities while maintaining an average maturity of approximately eight and one-half years. 	Beginning Market Value	FYTD 140,230	1 Year 141,392
 Outperform the Bloomberg US Aggregate A+ over a complete market cycle (usually 3 to 5 years). 	Net Additions Return on Investment	6,996 8,648	7,248
Rank above median in a relevant peer group universe.	Income	1,302	4,282
 The Portfolio is subject to interest rate, credit and liquidity risk, which may cause a loss of principal. Neither the Fund nor its yield is guaranteed by the US Government. 	Gain/Loss Ending Market Value	7,346 155,875	2,953 155,875

FMIvT Broad Market High Quality Bond Fund

For the Periods Ending December 31, 2023





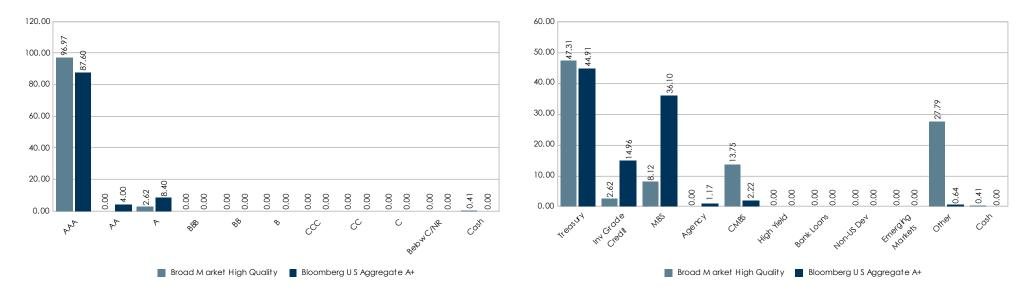
Characteristics

----Broad M arket High Quality -----Bloomberg U S Aggregate A+



Sector Allocation

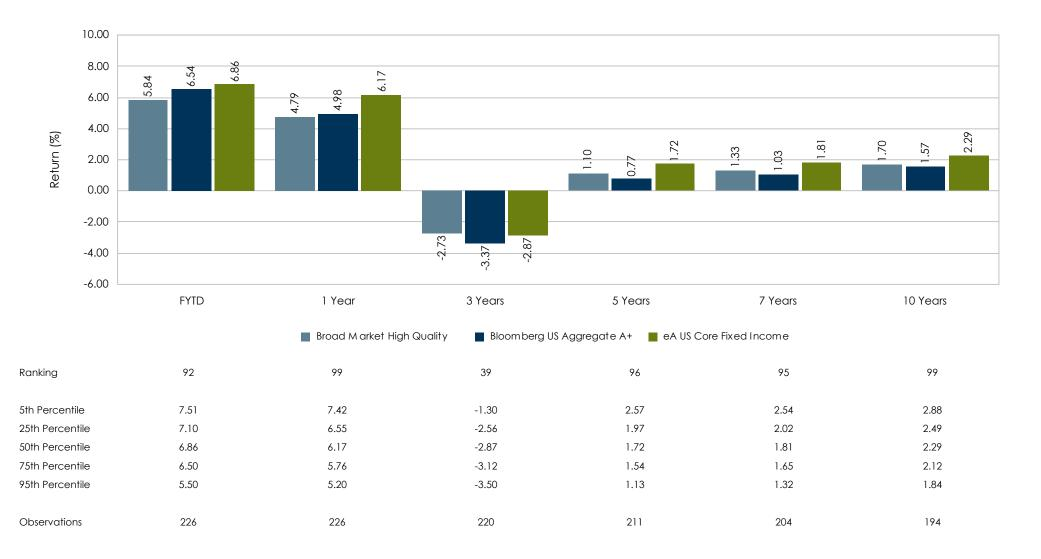
Quality Allocation



The Other sector consists of ABS, CMO, Convertibles, Municipals, Private Placements/144As and TIPS.

FMIvT Broad Market High Quality Bond Fund

For the Periods Ending December 31, 2023



The rankings represent the portfolio's returns versus a peer universe. The rankings are on a scale of 1 to 100 with 1 being the best.

FMIvT Broad Market High Quality Bond Fund

For the One Year Periods Ending December



The rankings represent the portfolio's returns versus a peer universe. The rankings are on a scale of 1 to 100 with 1 being the best.