CENTER FOR MUNICIPAL RESEARCH

STATE OF THE CITIES



STATE OF THE CITIES



or more than 90 years, the Florida League of Cities has been the voice for Florida's municipal governments. The League believes in **"local voices making local choices"** and the importance of recognizing and empowering municipalities.

Our membership consists of **more than 400 unique cities**, **towns and villages** in the Sunshine State – each one as diverse in geography, population and culture as the residents who call them home.

The *State of the Cities* report is an overview of the current state of Florida cities and, in some cases, how they have changed over the past eight years. These changes come as Florida's cities are embracing innovation, protecting local authority and providing a better quality of life for their residents.

The results in this report are based on the annual **CityStats survey** and the **MiniSurvey series**, produced by the Florida League of Cities Center for Municipal Research (CMR). The Center serves as the primary source of local government research and resources at the League. Data is collected from various research institutes across the state and nation as well as through the Center's surveys.

This report is a snapshot of some of the most notable highlights pulled from numerous CMR data analyses, which are available in full on the League's website or through request to CMR staff.

In Florida, a city, town or village is a municipal government. There is no legal difference between the three. In this document, the words "municipality" and "city" are used interchangeably. Unless otherwise noted, all stats are from the CMR CityStats surveys 2011-2019. All population data is obtained from the University of Florida's Bureau of Economic & Business Research, April 2018 estimates. All millage rate data is obtained from the Florida Department of Revenue.

INTRODUCTION

TABLE OF CONTENTS

1 Introduction

2 Budget, Employment & Economy 2 Budget

- 4 Employment
- 6 Economy

7 Population & Governance 7 Population 9 Governance

11 Facilities, Services & Utilities
11 City-run Facilities
12 City-run Services
13 Utility Services

15 Public Safety 15 Consolidated Dispatch 16 Police & EMS 17 Fire

18 Map of Regions Used for CityStats Analysis19 2019 CityStats Respondents

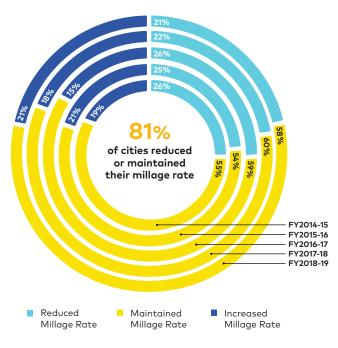
Florida's cities, towns and villages are centers of economic, social and cultural energy. As the state's population and demographics change, so too do the needs of each city as new residents bring fresh perspectives, ideas and desires.

Cities strive to provide their services both efficiently and effectively. Each day, cities are solving problems, collaborating with their communities and identifying opportunities to improve the quality of life for their citizens.

Our member cities reflect in their organization and activities the rich diversity of the residents who call them home. By allowing local voices to make local choices, we ensure cities have the resources and authority necessary to respond to the unique demands of their residents.

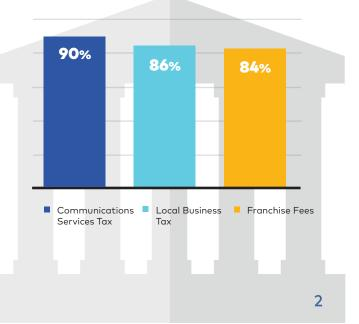
BUDGET

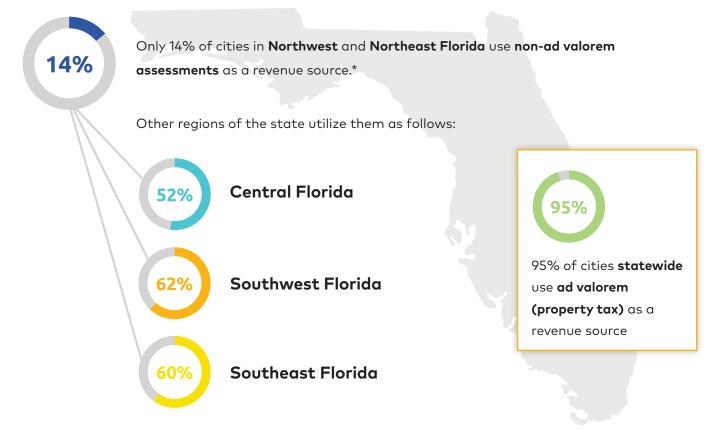
While property (ad valorem) tax is an important revenue source for most cities, it provides **less than half of the revenue** upon which municipalities rely statewide. Service taxes, permitting fees, franchise and impact fees, and state and federal grants, along with interest earnings, provide the largest share of most municipalities' revenue.



Commonly Used Municipal Revenue Sources

(3-year average percentage of city use)



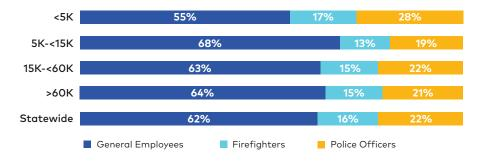


EMPLOYMENT

Staffing levels in Florida cities vary greatly. The number of municipal employees needed to deliver services in each city is based not only on the city's population, but also on the number and level of services provided.

Cities, like all employers, must **compete for and retain a workforce** with the skills necessary to deliver the services their "customers" (residents, business and property owners, visitors) desire. **More than half** of Florida cities were able to provide pay raises of 1% to 3% in 2019 to enhance their ability to retain a skilled workforce.

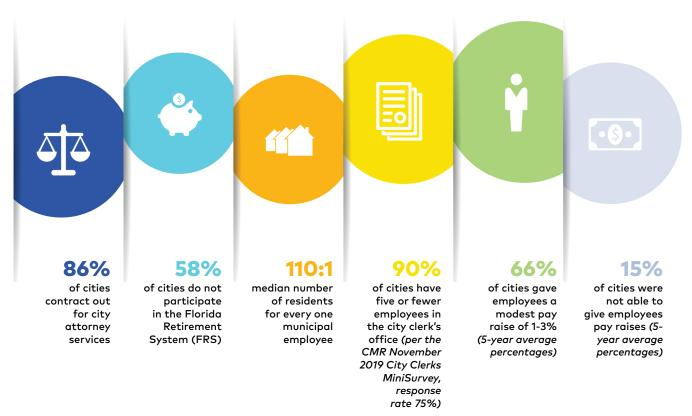
Distribution of Full-time Municipal Employees by City Population (percentage in 2019)



29% of cities have a position dedicated to **resiliency or sustainability work** or have a staff member with **resiliency and sustainability functions** included within their duties.

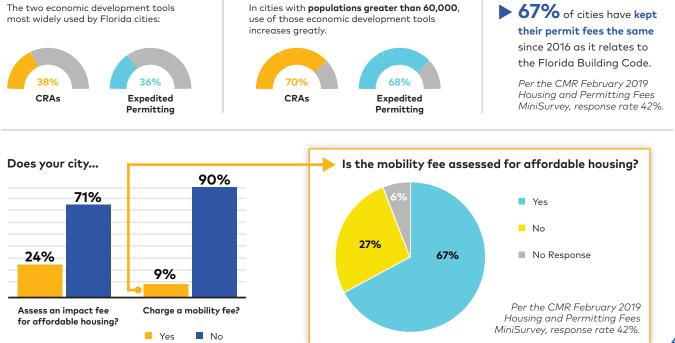
Per the CMR November 2019 Resiliency Officer Quick Survey, response rate 34%.

BUDGET, EMPLOYMENT & ECONOMY



ECONOMY

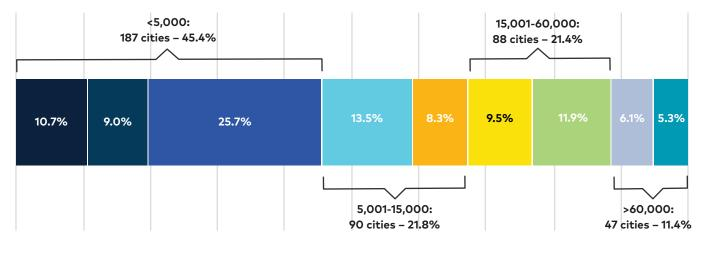
Improving economic conditions for their cities and citizens is a multifaceted effort for municipal officials and staff. Economic development incentives to spur business growth can include **expedited permitting procedures**, **favorable development regulations** and **tax breaks**.



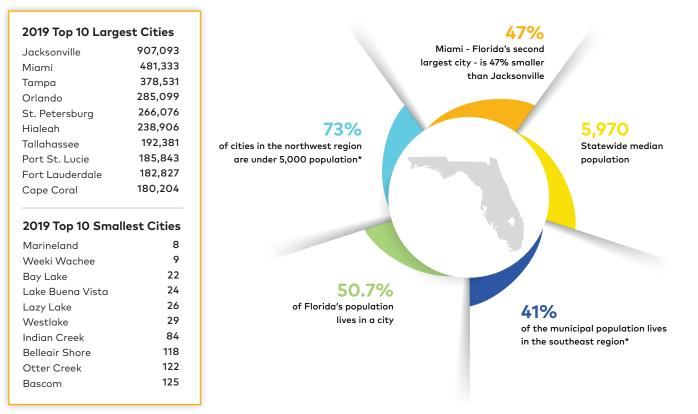
POPULATION

Florida is predominantly a state of **small cities**. The median population of the 412 cities in Florida for 2019 was 5,970. **Twelve new cities**, with a total population of more than 350,000, have been incorporated in Florida since 2000. Today, the majority of Floridians (50.7%) live in cities.

Cities Within Each Population Range

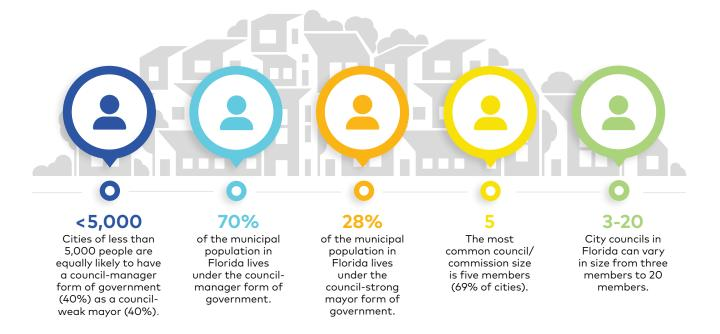


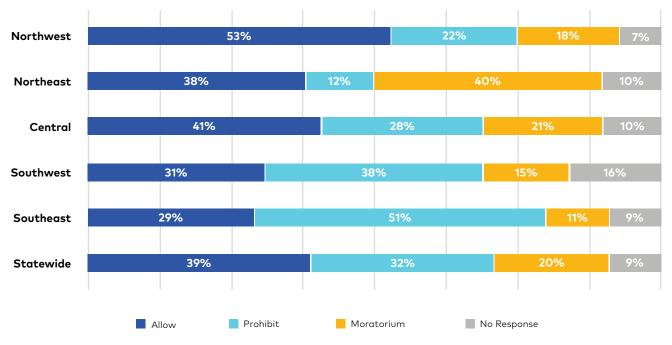
■ <500 ■ 501-1,000 ■ 1,001-5,000 ■ 5,001-10,000 ■ 10,001-15,000 ■ 15,001-25,000 ■ 25,001-60,000 ■ 60,001-100,000 ■ >100,000



GOVERNANCE

The citizens of a municipality determine through the **city charter** what form of government, governing body and election procedures work best for their communities. Statewide, the most prevalent form of city government is **council-manager** and the most common council/commission size is **five** members.

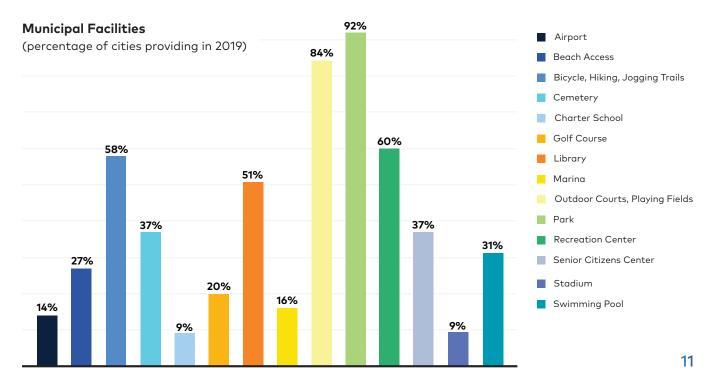




How Cities Are Handling Medical Marijuana Dispensaries

CITY-RUN FACILITIES

New to the CityStats survey in 2019, we now have a snapshot of the variety of **city-owned facilities** across the state. While the majority of cities provide parks and other outdoor recreation areas, some cities also own and manage facilities ranging from airports to cemeteries to stadiums.

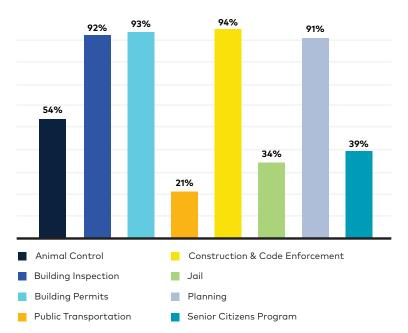


FACILITIES, SERVICES & UTILITIES

CITY-RUN SERVICES

Municipalities provide a wide **range of services** at varying levels, depending upon the needs and desires of their citizens.

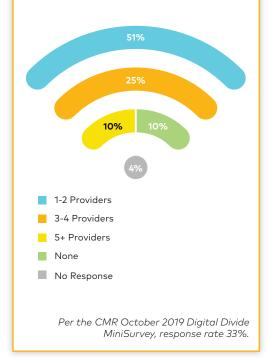
Municipal Services



(percentage of cities providing in 2019)

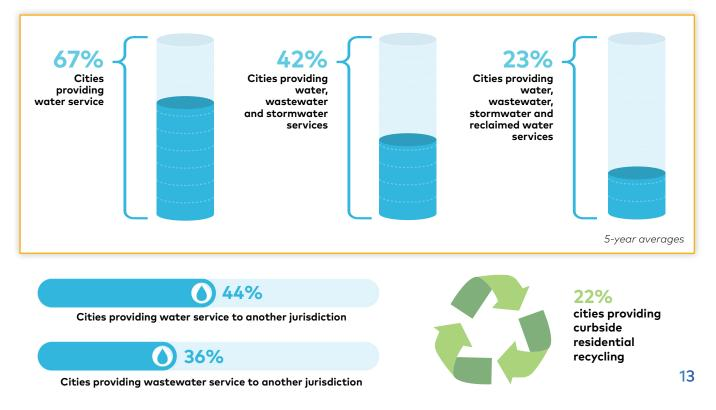
Broadband Providers Operating in Each City

(percentage of cities with each option)



UTILITY SERVICES

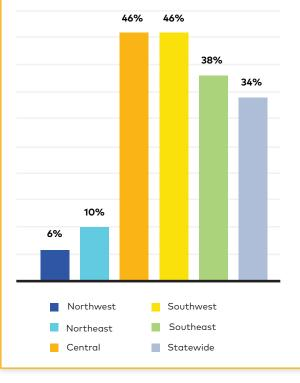
Most Floridians also rely upon cities for **basic and essential services** like water, sanitary sewers and stormwater management.



FACILITIES, SERVICES & UTILITIES

Cities with Fertilizer Ordinances

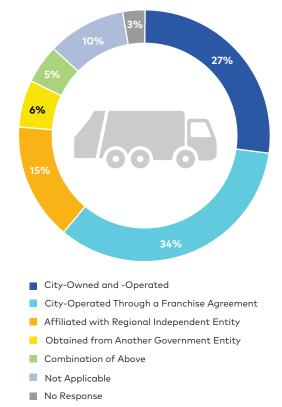
(percentage of cities in 2019)



*See regional map, p.18.

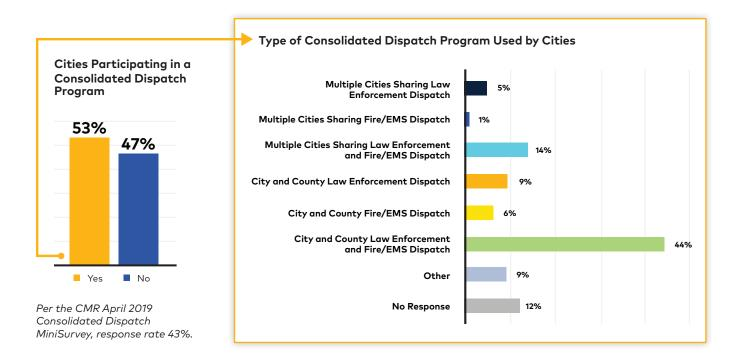
How Solid Waste Collection Services Are Provided

(5-year average percentage)

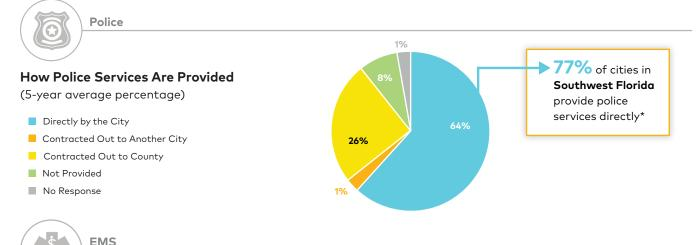


PUBLIC SAFETY

Public safety remains a priority for cities. Most provide **police, fire** and **emergency medical services**, whether directly with city employees or through contracts with other government agencies.



PUBLIC SAFETY

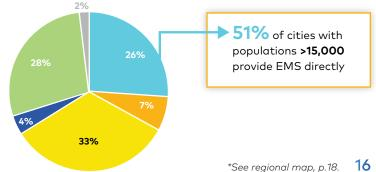




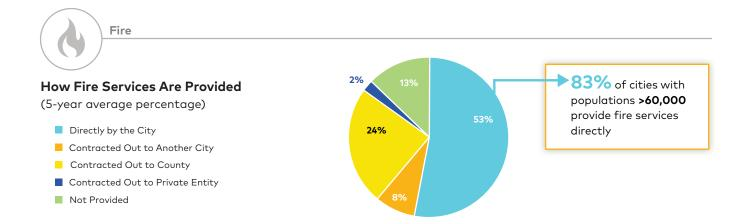
How Emergency Medical Services Are Provided

(5-year average percentage)

- Directly by the City
- Contracted Out to Another City
- Contracted Out to County
- Contracted Out to Private Entity
- Not Provided
- No Response

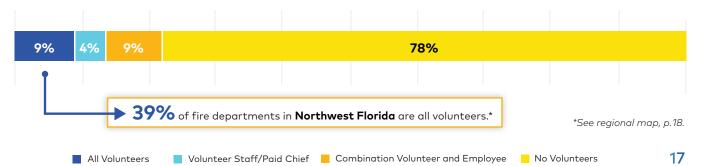


PUBLIC SAFETY

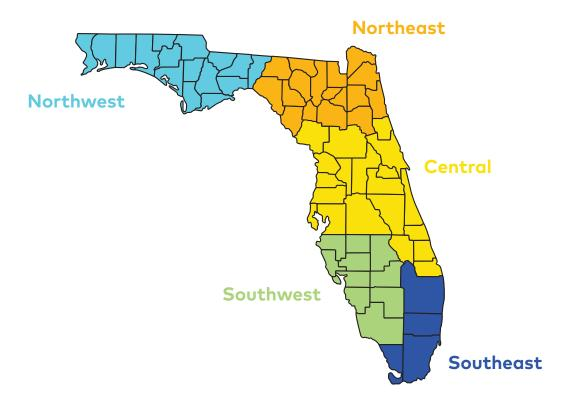


How Municipal Fire Departments Are Staffed

(5-year average percentage)



MAP OF REGIONS USED FOR CITYSTATS ANALYSIS



STATE OF THE CITIES

2019 CITYSTATS RESPONDENTS

Alachua Anna Maria Apalachicola Apopka Arcadia Archer Astatula Atlantic Beach Atlantis Auburndale Aventura Bartow Bascom **Bay Harbor Islands** Bay Lake Bell Belle Glade Belle Isle Belleair Belleair Beach **Belleair Bluffs** Bellegir Shore Belleview **Beverly Beach Biscayne Park** Blountstown Boca Raton Bonifay Bonita Springs **Bowling Green Boynton Beach** Bradenton Bradenton Beach

Branford Briny Breezes Bristol Bronson Brooker Brooksville Bunnell **Bushnell** Callahan Callaway Campbellton Cape Canaveral Cape Coral Caryville Casselberry Center Hill Chattahoochee Chipley Cinco Bayou Clearwater Clermont Clewiston Cloud Lake Cocoa Cocoa Beach Coconut Creek Cooper City Coral Gables Coral Sprinas Cottondale Crestview Cross City **Crystal River**

Cutler Bay Dade City Dania Beach Davenport Daytona Beach Daytona Beach Shores Deerfield Beach **DeFuniak Springs** Del and Delray Beach Deltona Destin Doral Dunedin Dunnellon Eagle Lake Edgewater Estero Esto Eustis **Everalades** City Fellsmere Fernandina Beach Flagler Beach Fort Lauderdale Fort Meade Fort Myers Beach Fort Pierce Fort Walton Beach Fort White Freeport Frostproof Fruitland Park

Glen Ridae Glen Saint Mary Golden Beach Golf Graceville Grand Ridge Grant-Valkaria Green Cove Springs Greenacres Greenshoro Greenwood Gretna Groveland Gulf Breeze Gulf Stream Haines City Hallandale Beach Hampton Haverhill Hawthorne Hialeah Gardens **High Springs** Highland Beach Hillcrest Heights Hilliard Hillsboro Beach Holly Hill Hollywood Holmes Beach Homestead Horseshoe Beach Hypoluxo Indialantic

STATE OF THE CITIES

2019 CITYSTATS RESPONDENTS

Indian Creek Indian Harbour Beach Indian River Shores Indian Rocks Beach Indian Shores Indiantown Interlachen Inverness Islamorada, Village of Islands Jacksonville Beach Jacob City Jasper Jav Juno Beach Jupiter Jupiter Inlet Colony Jupiter Island Kenneth City Key Biscayne Key Colony Beach Key West **Keystone Heights** Kissimmee La Crosse LaBelle Lady Lake Lake Alfred Lake Butler Lake City Lake Hamilton I ake Helen Lake Mary

Lake Park Lake Placid I ake Wales Lake Worth Beach Lakeland Lantana Larao Lauderdale Lakes Lauderdale-By-The-Sea Lauderhill Laurel Hill Layton Lee Leesbura Lighthouse Point Live Oak Longboat Key Longwood Loxabatchee Groves Lynn Haven Macclenny Madison Maitland Malabar Malone Manalapan Mangonia Park Marathon Marco Island Margate Marianna Marineland Mary Esther

Mascotte McIntosh Melbourne Melbourne Beach Melbourne Village Mexico Beach Miami Miami Lakes Miami Shores Miami Springs Micanopy Milton Miramar Monticello Montverde Mount Dorg Mulberry Naples Neptune Beach New Port Richey New Smyrna Beach Newberry Niceville Noma North Bay Village North Lauderdale North Miami Beach North Palm Beach North Port Oak Hill Oakland Oakland Park Ocala

Ocean Breeze Ocean Ridae Ocoee Okeechobee Oldsmar Opa-locka Oranae City Orange Park Orchid Orlando Ormond Beach Otter Creek Oviedo Pahokee Palatka Palm Bay Palm Beach Palm Beach Gardens Palm Beach Shores Palm Coast Palm Springs Palmetto Panama City Panama City Beach Parker Parkland Pembroke Park Pembroke Pines Penney Farms Pensacola Perry Pierson Pinecrest

2019 CITYSTATS RESPONDENTS

Pinellas Park Plant City Plantation Polk City Pomona Park Pompano Beach Ponce De Leon Ponce Inlet Port Orange Port Richey Port St. Joe Port St. Lucie Punta Gorda Reddick **Redington Shores** Riviera Beach Rockledae Royal Palm Beach Safety Harbor Sanford Sanibel Sarasota Satellite Beach Sebastian Sebring Seminole Sewall's Point Shalimar Sneads Sopchoppy South Bay South Daytona South Palm Beach

South Pasadena Southwest Ranches St. Augustine St. Augustine Beach St. Cloud St. Leo St. Lucie Village St. Marks St. Pete Beach St. Petersburg Starke Stuart Sunrise Surfside Tallahassee Tamarac Tampa **Tarpon Springs** Tavares Temple Terrace Tequesta Titusville Treasure Island Trenton Umatilla Valparaiso Venice Vernon Virainia Gardens Wauchula Wausau Webster Weeki Wachee

Wellinaton West Melbourne Weston Wewahitchka White Springs Wildwood Williston Wilton Manors Windermere Winter Garden Winter Haven Winter Park Winter Springs Worthington Springs Yankeetown Zephyrhills Zolfo Springs

CENTER FOR MUNICIPAL RESEARCH

About the Florida League of Cities Center for Municipal Research

The Center is the primary source of local government research and resources at the Florida League of Cities. It serves as a link between Florida's public policy researchers and municipal governments, bridging the gap between academics and public policymakers and administrators. The Center conducts multiple surveys annually, the cornerstone being the CityStats survey.

CityStats Survey

Unless otherwise noted, all information included in the State of the Cities is from Florida League of Cities' CityStats surveys, 2011-2019, and 2015-2019 MiniSurvey series.

The FLC Center for Municipal Research has conducted the CityStats survey since 2011. The survey consists of approximately 40 questions about municipal operations, budgets, policies and services. In 2019, surveys were collected from 346 of Florida's 412 municipalities, equaling 84 percent of all cities and 80 percent of the total statewide municipal population.

The Center's MiniSurvey series is intended to gather pertinent, targeted data on a narrow topic through a brief 5-10 question format. MiniSurveys are sent electronically to all 412 Florida cities with varying response rates.

Copies of the survey questions and lists of respondents are available upon request. Individual municipal profiles and the League's "Find a Peer City" database are available for viewing on the League's website flcities.com under the Research & Resources tab.

Florida League of Cities Center for Municipal Research PO Box 1757, Tallahassee, FL 32302-1757 flcities.com

